

Chassis Mountable Power Supplies



Features

- Unique "Clamp" Type Barrier Strip
- Four Molded-In Threaded Inserts
- Four Through Holes for Easy Mounting
- Covered Under Calex 5 Year Warranty

Common Specifications

Input Voltages 115 ±10 VAC

Description

The unique Calex "CM" design creates the most flexible and well-engineered power supply package on the market today. These chassis mountable supplies are ideal for use with dedicated microprocessor systems, instrument design and test equipment. The CM units can also be used as supplemental bench or laboratory power supplies.

The special "clamp" type barrier strip secures the wire without twisting. Note the protected, recessed, barrier strip facing the top of the case. This allows all connections to be made in tight quarters while protecting the barrier strip from physical damage.

Nothing else offers this combination of ruggedness, flexibility and convenience. All Calex chassis mount power supplies are guaranteed to provide at least 5 years of reliable service.

Model CM1.5.1000 has output voltage protection which operates between 5.8 and 6.85 Volts. Power must be removed to reset the overvoltage clamp.

Output Voltage VDC	Output Current mA	Voltage Accuracy	Line & Load Regulation Maximum	Noise & Ripple mv RMS	Case Size	Unit Weight (oz.)	Model Number
Single Output							
5	1000	±1.0%	±0.10%	1	СМ	17.5	CM1.5.1000-115
10	400	±1.0%	±0.10%	1	СМ	17.5	CM1.10.400-115
12	500	±1.0%	±0.10%	1	СМ	17.5	CM1.12.500-115
15	400	±1.0%	±0.10%	1	СМ	17.5	CM1.15.400-115
24	240	±0.5%	±0.04%	1	СМ	17.5	CM1.24.240-115
Dual Output		•	A				
±12	±120	±0.5%	±0.04%	1	СМ	17.5	CM2.12.120-115
±12	±240	±0.5%	±0.04%	1	СМ	17.5	CM2.12.240-115
±15	±100	±0.5%	±0.04%	1	СМ	17.5	CM2.15.100-115
±15	±200	±0.5%	±0.04%	1	СМ	17.5	CM2.15.200-115
Triple Output		•	^				
±12 & 5	±100 600	±1.0%	±0.10%	2	CM	18.2	CM3.12.5-115
±15 & 5	±100 500	±1.0%	±0.10%	2	СМ	18.2	CM3.15.5-115

Selection Chart





Chassis Mountable Power Supplies

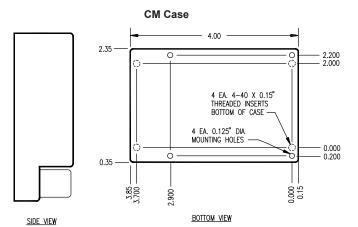
Specifications

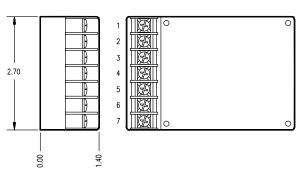
All Parameters measured at 25°C, nominal input voltage and full rated load unless otherwise noted.

All Models	Unit				
Input Frequency Range	TYP	50 to 60	Hz		
Short Circuit Protection	TYP	Current Limiting (Will withstand momentary short to common)			
Isolation					
Isolation Resistance	MIN	50	megohm		
Isolation Voltage *	MIN	1200 - 1500	VRMS		
Input to Output Capacitance *	TYP	50 - 250	pF		
Environmental					
Case Operating Range No Derating	MIN MAX	-25 +50	°C		
Storage Range	MIN MAX	-25 +85	°C		
Temperature Coefficient	TYP	±0.01	%/°C		
Case		CM			

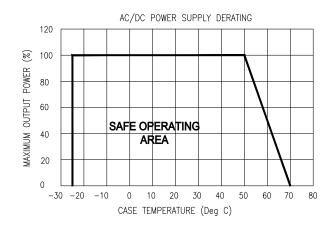
* Contact CALEX for information on exact model, call (800) 542-3355 or (925) 687-4411.

Specifications subject to change without notice.





FRONT VIEW	TOP VIEW
Mechanical tolerances unless otherwise	noted:
X.XX dimensions: ±0.020 inches	
X.XXX dimensions: ±0.005 inches	



Terminal Strip Assignments						
Screw Terminal	Function					
	Single	Dual	Triple			
1	-	-	AC IN			
2	AC IN	AC IN	AC IN			
3	AC IN	AC IN	5V CMN			
4	-	-OUT	+5V CMN			
5	CMN	CMN	-OUT			
6	+OUT	+OUT	CMN			
7	-	-	+OUT			

NOTE: CM Triple units' commons are isolated.